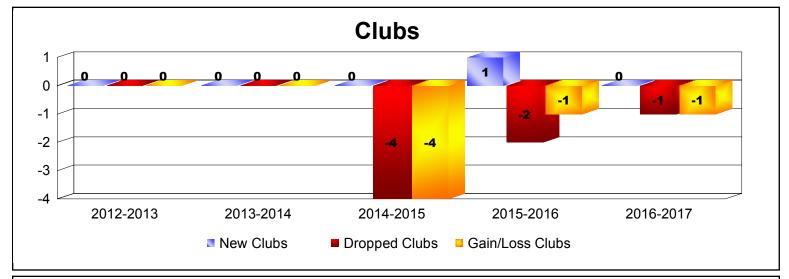
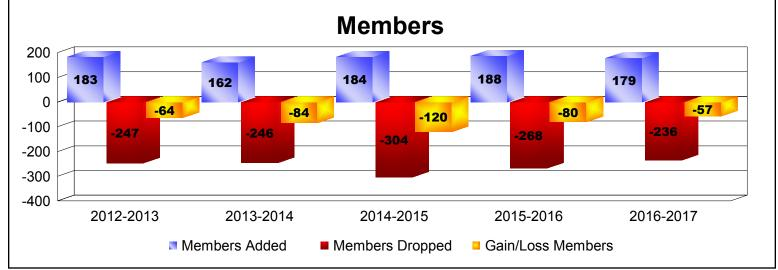
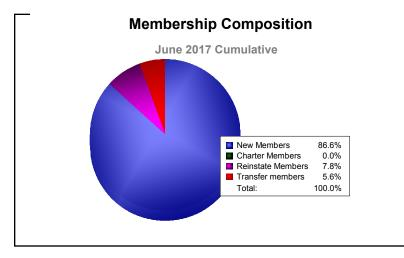
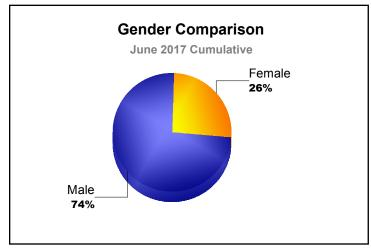
District 17 N As of June 2017 Cumulative

| Year | New Clubs | Dropped Clubs | Gain/ Loss Clubs | New Members | Charter Members | Reinstate Members | Transfer Members | Total Member Added | Total Members Dropped | Gain/ Loss Members |
|-----------|--------------|------------------|------------------------|----------------|--------------------|----------------------|---------------------|--------------------------|-----------------------------|--------------------------|
| 2012-2013 | 0 | 0 | 0 | 162 | 1 | 3 | 17 | 183 | -247 | -64 |
| 2013-2014 | 0 | 0 | 0 | 149 | 0 | 5 | 8 | 162 | -246 | -84 |
| 2014-2015 | 0 | -4 | -4 | 163 | 1 | 4 | 16 | 184 | -304 | -120 |
| 2015-2016 | 1 | -2 | -1 | 136 | 23 | 17 | 12 | 188 | -268 | -80 |
| 2016-2017 | 0 | -1 | -1 | 155 | 0 | 14 | 10 | 179 | -236 | -57 |
| Average | 0 | -1 | -1 | 153 | 5 | 9 | 13 | 179 | -260 | -81 |









MBR0065 Page 1 of 1 7/21/2017 12:51:38PM